Class: 4

Subject: English

Name:

1. Dear students during this time while you are at home, your school is ensuring that your academic work continues and your foundation grows stronger every day.

2. Given is a worksheet which you must complete today.

3. The Answer Key is also given at the end of the exercise. You may ask your parents to check your exercise only after you have completed the worksheet.

4. You can take a printout of the worksheet if possible or you can solve it in any exercise book.

5. You must make one notebook for all the subjects (where you can stick worksheet or you can write).

6. In case of any doubt you can ask your teachers once school will reopen.

COMPREHENSION PASSAGE

Read the Following Passage Aloud Twice and Answer the Questions that Follow :

The Squirrel and the Baby Elephant

A squirrel and a mountain elephant were very good friends. They would play together whenever it was bright and sunny. He liked playing Hide and Seek with the squirrel in the trees. When it rained, the squirrel preferred to stay at home because he did not like getting his fur wet.

The elephant's father was unhappy and did not like his son playing with a tiny creature when he should be playing with big elephants. He was also angry because the elephant left his homework to play.

The baby elephant was afraid of his father. But, he did not want to make him unhappy. Since he was bigger than the squirrel, he always got caught. He didn't mind. It was fun.

Once, while they were playing, they heard the father elephant approaching. They could hear his angry footsteps—thump, thump, thump.

The poor baby cried and hid behind a tree. But, he could be seen as he was much bigger than the tree.

Week: 1

Date: 04/04/2020

Code: ENG-004/4apr/20-21



When the father saw this he cried out, 'Come home and finish your work.' The squirrel didn't know that the baby elephant had left his work to play.

He ran up to the father elephant's ear and whispered something.

The father said, 'Alright. Your friend squirrel will not play with you if you leave your homework and play. From today, he will play with you only if you finish your work.'

The baby elephant went home and finished his work. The father thanked the squirrel for being a good friend who helped the baby elephant to do the right thing.

A. Fill in the blanks.

1. A ______ and a mountain elephant were friends

. 2. They liked to play ______.

3. The friends played among the ______.

4. ______ was angry with the baby elephant.

5. The baby elephant hid behind a ______.

B. Answer the following questions.

1. When did the two friends play/ What did they play?

2. When did the squirrel stay at home? Why did he stay at home?

3. Why was the father elephant unhappy and angry?

4. What did he want his son to do? Do you think he liked the squirrel?

5. What did the baby elephant do when he heard his father's footsteps? Was he successful in it? Why?

C. Circle the correct synonym for the given words.

1. prefer:

i. to leave out	ii. to choose one	iii. to have all
2. obviously:		
i. clearly	ii. always	iii. never
3. approach :		
i. send	ii. go away	iii. come near

Answer Key

A. 1. squirrel	2. Hide and Seek	3. trees	4. Father Elephant	5. Tree
----------------	------------------	----------	--------------------	---------

B. Answer the following questions.

1. The two friends played when it was bright and sunny. They played hide and seek.

2. The squirrel stayed at home when it rained. He didn't like to get his fur wet.

3. The father was unhappy because did not like his son playing with a tiny creature. He was angry because the baby elephant left his homework to play.

4. He wanted him to be with big elephants. No .

5. The baby elephant hid behind a tree when he heard his father's footsteps. No, because he was bigger than the tree.

C. 1. to choose one 2. clearly 3. come near Audible Stories I Audible.com Free Storiesfor kids of all ages. Audible Stories is a free website where kids of ages can listen... stories.audible.com

Greetings from Royal Oaks World School. Amazon today cancelled the subscription of books and audio stories for children and students of all ages as long as schools are closed, kids everywhere can instantly stream an incredible collection of stories, including titles across six different languages. All stories are free to stream on your desktop, laptop, phone or tablet using the following:

https://stories.audible.com/start-listen



CLASS: 4

SUBJECT: Mathematics

NAME:

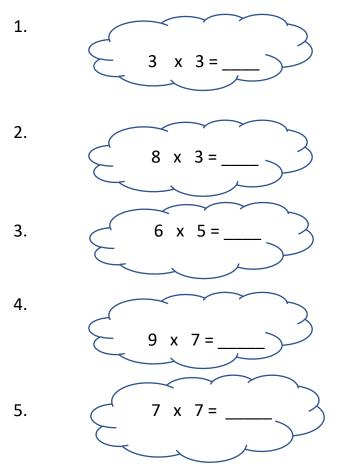
WEEK:1

DATE: 04/04/2020

CODE: Math-004/4apr/20-21

- 1. Dear students during this time while you are at home, your school is ensuring that your academic work continues and your foundation grows stronger everyday.
- 2. Given is a worksheet which you must complete today.
- 3. The Answer key is also given at the end of the exercise. You may ask your parents to check your exercise only after you have completed the worksheet.
- 4. You can take a printout of the worksheet if possible or you can solve it in any exercise book.
- 5. You must make one notebook for all the subjects (where you can stick worksheet or you can write)
- 6. In case of any doubt you can ask your teachers once school will reopen.

Q1. Fill in the clouds.



1	х	1	=	5	х	1	=	9	х	1	=		4	х	1	=	6	х	1	=	
1	х	2	=	5	х	2	=	9	х	2	=		4	х	2	=	6	x	2	=	
1	х	3	=	5	х	3	=	9	х	3	=		4	х	3	=	6	х	3	=	
1	х	4	=	5	х	4	=	9	х	4	=		4	х	4	=	6	х	4	=	
1	х	5	=	5	х	5	=	9	х	5	=		4	х	5	=	6	х	5	=	
1	х	6	=	5	х	6	=	9	х	6	=		4	х	6	=	6	х	6	=	
1	х	7	=	5	х	7	=	9	х	7	=		4	х	7	=	6	х	7	=	
1	х	8	=	5	х	8	=	9	х	8	=		4	х	8	=	6	х	8	=	
1	х	9	=	5	х	9	=	9	х	9	=		4	х	9	=	6	х	9	=	
1	х	10	=	5	х	10	=	9	х	10	=		4	х	10	=	6	х	10	=	
7	x	1	=	10	x	1	=	8	x	1	=		3	x	1	=	2	x	1	=	
7	v	2	=	 10	x	2	=	8	v	2	=		3	v	2	=	2	v	2	=	
<i>′</i>	x	2	-	10	^	2	-	0	х	2	-		5	Х	Ζ	-	2	x	2	-	
7	х	3	=	10	x	3	=	8	x	3	=		3	х	3	=	2	x	3	=	
7	х	4	=	10	х	4	=	8	x	4	=		3	х	4	=	2	х	4	=	
7	х	5	=	10	x	5	=	8	x	5	=		3	х	5	=	2	x	5	=	
7	х	6	=	10	x	6	=	8	х	6	=		3	х	6	=	2	x	6	=	
7	x	7	=	10	x	7	=	8	x	7	=		3	x	7	=	2	x	7	=	
7	x	8	=	10	x	8	=	8	x	8	=		3	х	8	=	2	x	8	=	
7	x	9	=	10	x	9	=	8	x	9	=		3	х	9	=	2	x	9	=	
7	х	10	=	10	x	10	=	8	x	10	=		3	х	10	=	2	x	10	=	

* Learn tables 11 to 20

ANSWER KEY

Q1. Fill in the clouds.

1. **09** 2. **24** 3. **30** 4. **63** 5. **49** 6. **20** 7. **48** 8. **64** 9. **27** 10. **24**

Q2. Complete the tables. [1 to 10]

1																													
	х	1	=	1		5	х	1	=	5		9	х	1	=	9		4	х	1	=	4		6	х	1	=	6	
1	х	2	=	2		5	х	2	=	10	0	9	х	2	=	18	3	4	х	2	=	8		6	x	2	=	12	
1	х	3	=	3		5	х	3	=	1	5	9	х	3	=	27	'	4	х	3	=	12		6	х	3	=	18	5
1	х	4	=	4		5	х	4	=	20	0	9	х	4	=	36	;	4	х	4	=	16		6	х	4	=	24	
1	х	5	=	5		5	х	5	=	2!	5	9	x	5	=	45	5	4	х	5	=	20		6	x	5	=	30)
1	х	6	=	6		5	х	6	=	30	0	9	х	6	=	54	ŀ	4	х	6	=	24		6	x	6	=	36	
1	х	7	=	7		5	х	7	=	3!	5	9	x	7	=	63	;	4	х	7	=	28		6	x	7	=	42	
1	х	8	=	8		5	х	8	=	40	0	9	х	8	=	72	2	4	х	8	=	32		6	х	8	=	48	5
1	х	9	=	9		5	х	9	=	4	5	9	х	9	=	81	-	4	х	9	=	36		6	х	9	=	54	
1	х	10	=	10		5	х	10	=	50	0	9	x	10) =	90)	4	х	10	=	40		6	x	10	=	60)
-	Γ.,	4									10			T	4					<u>г</u> г	4		2				1		2
7			=	7		10	-	x 1		=	10		8	x	-	=	8		3	x	1	=	3		2		1	=	2
7 7			=	7		10 10	-	x 1 x 2		=	10 20		8 8	x x	1 2	=	8 16	5	3 3	x x	1 2	=	3 6		2 2	x x	1 2	=	2 4
	x	2			-)								2		_												
7	x	23	=	14	-	10))	x 2		=	20		8	x	23	=	16	ŀ	3	x	2	=	6		2	x	2	=	4
7 7	x x x	2 3 4	=	14 21	-	10)))	x 2 x 3		=	20 30		8 8	x x	23	=	16 24		3 3	x x	2 3	=	6 9		2 2	x x	2 3	=	4 6
7 7 7	x x x	2 3 4 5	=	14 21 28	-	10 10 10)))))	x 2 x 3 x 4		= = =	20 30 40		8 8 8	X X X	2 3 4 5	=	16 24 32		3 3 3	x x x	2 3 4	= = =	6 9 12	5	2 2 2	× × ×	2 3 4	=	4 6 8
7 7 7 7	x x x x x x	2 3 4 5 6	= = =	14 21 28 35	-	10 10 10 10	D D D D D D D D D D	x 2 x 3 x 4 x 5		= = =	20 30 40 50		8 8 8	x x x x	2 3 4 5 6	=	16 24 32 40		3 3 3 3	x x x x	2 3 4 5	= = =	6 9 12 15	5	2 2 2 2	x x x x	2 3 4 5	=	4 6 8 10
7 7 7 7 7	x x x x x x x x	2 3 4 5 6 7	= = =	14 21 28 35 42	-	10 10 10 10	D D D D D D D D D D D D D D D D D D	x 2 x 3 x 4 x 5 x 6		= = = =	20 30 40 50 60		8 8 8 8	x x x x x x	2 3 4 5 6 7	=	16 24 32 40 48	 	3 3 3 3 3	x x x x x x	2 3 4 5 6	= = = =	6 9 12 15		2 2 2 2 2 2	x x x x x x	2 3 4 5 6	= = =	4 6 8 10 12
7 7 7 7 7 7	x x x x x x x	2 3 4 5 6 7 8	= = = =	14 21 28 35 42 49		10 10 10 10 10	D D	x 2 x 3 x 4 x 5 x 6 x 7		= = = = =	20 30 40 50 60 70		8 8 8 8 8 8	x x x x x x x	2 3 4 5 6 7	= = = =	16 24 32 40 48 56		3 3 3 3 3 3	x x x x x x x x x	2 3 4 5 6 7	= = = = =	6 9 12 15 18 21		2 2 2 2 2 2 2	x x x x x x x	2 3 4 5 6 7	= = =	4 6 8 10 12 14
7 7 7 7 7 7 7	x x x x x x x x x x x x x	2 3 4 5 6 7 8 9	= = = = = =	14 21 28 35 42 49 56		10 10 10 10 10 10 10	D D	x 2 x 3 x 4 x 5 x 6 x 6 x 7 x 8		= = = = =	20 30 40 50 60 70 80		8 8 8 8 8 8 8	x x x x x x x x x x x x x x x x x x	2 3 4 5 6 7 8 9		16 24 32 40 48 56 64) } }	3 3 3 3 3 3 3 3	x x x x x x x x x	2 3 4 5 6 7 8	= = = = = =	6 9 12 15 18 21 24		2 2 2 2 2 2 2 2 2	x x x x x x x x	2 3 4 5 6 7 8		4 6 8 1 1



CLASS: 4

SUBJECT: SCIENCE

NAME: _____

WEEK:1

DATE: 04/04/2020

CODE: SCI-004/4apr/20-21

- 1. Dear students during this time while you are at home, your school is ensuring that your academic work continues and your foundation grows stronger everyday.
- 2. Given is a worksheet which you must complete today.
- 3. The Answer key is also given at the end of the exercise. You may ask your parents to check your exercise only after you have completed the worksheet.
- 4. You can take a printout of the worksheet if possible or you can solve it in any exercise book.
- 5. You must make one notebook for all the subjects (where you can stick worksheet or you can write)
- 6. In case of any doubt you can ask your teachers once school will reopen.

Q1. Draw a happy face for the food that we must eat often. Draw a sad face for the food that we must avoid eating too much



Q2. Choose from the options and fill up the boxes.

1.

[Carbohydrates- and fat-rich foods, Vitamins and minerals-rich foods, Protein-rich foods, a balanced-diet, foods rich in roughage]





3.





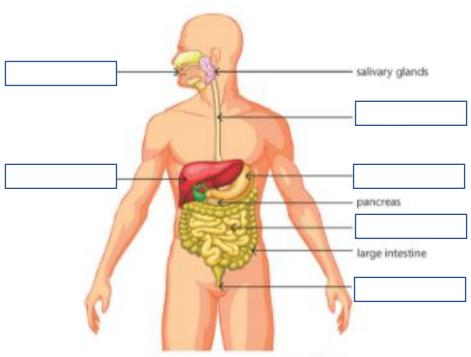
4.



Q3. Name some ways of cooking food.



Q4. Label the diagram.



digestive system in human beings

ANSWER KEY

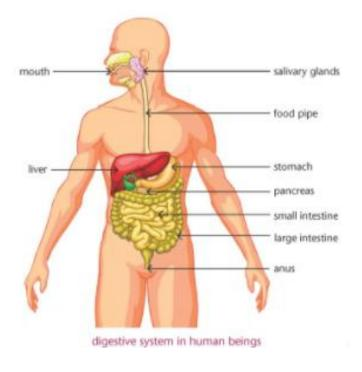
Q1. Answer based on your knowledge.

Q2. Choose from the options and fill up the boxes.

- 1. Protein-rich foods
- 2. Carbohydrates- and fat-rich foods
- 3. Vitamins and minerals-rich foods
- 4. foods rich in roughage
- 5. a balanced-diet
- Q3. Name some ways of cooking food.

Steaming, roasting, boiling

Q4. Label the diagram.





Class: 4	Week: 1
Subject: HINDI	Date: 04/04/2020
Name:	_ Code: HIN-004/4apr/20-21

1. Dear students during this time while you are at home, your school is ensuring that your academic work Continues and your foundation grows stronger every day.

2. Given is a worksheet which you must complete today.

3. The Answer Key is also given at the end of the exercise. You may ask your parents to check your Exercise only after you have completed the worksheet.

4. You can take a printout of the worksheet if possible or you can solve it in any exercise book.

5. You must make one note book for all the subjects (where you can stick worksheet or you can write).

6. In case of any doubt you can ask your teachers once school will reopen.

प्र.1) निम्नलिखित अनुच्छेद को ध्यानपूर्वक पढ़कर पूछे गए प्रश्नों के उत्तर लिखिए

टीनू को कुत्ते से बहुत डर लगता था। एक दिन वह अपने चाचा जी से मिलने उनके गाँव गया । उसे देख कुत्ते भौंकने लगे। घबराकर टीनू भागने लगा। उसे भागता देख कुत्ते भी उसके पीछे भागने लगे। उसने सोचा कुत्तों को भगाना चाहिए। वह रुक गया । उसने एक ईंट देखी। वह ईंट ज़मीन में गड़ी हुई थी। उसने बहुत जोर लगाया पर ईंट हिली तक नहीं। टीनू को बहुत गुस्सा आया । वह गाँववालों को भला बुरा कहने लगा। एक आदमी ने उससे गुस्से का कारण पूछा तो उसने कहा "तुम्हारा गाँव बहुत अजीब है, तुम लोग कुत्तों को खुला रखते हो और ईंट को बाँधकर रखते हो " इतना सुनते ही वह आदमी जोर- जोर से हँसने लगा।

1. टीनू को क़िस से डर लगता था?
उत्तर:
2. एक दिन वह क़िस से मिलने गया ?
उत्तर:
3. टीनू को देख कौन भोंकने लगा ?
उत्तरः
4. घबराकर टीन् ने क्या किया?
उत्तरः
5. ज़मीन में क्या गड़ी थी? ।
उत्तर:

<u> उत्तर सूची</u>

- 1. टीनू को कुत्ते से डर लगता था
- 2. एक दिन वह अपने चाचा से मिलने गाँव गया।
- 3. टीनू को देख कुत्ते भौंकने लगे ।
- 4. घबराकर टीनू भागने लगा |
- 5. ज़मीन में ईंट गड़ी थी।